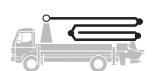


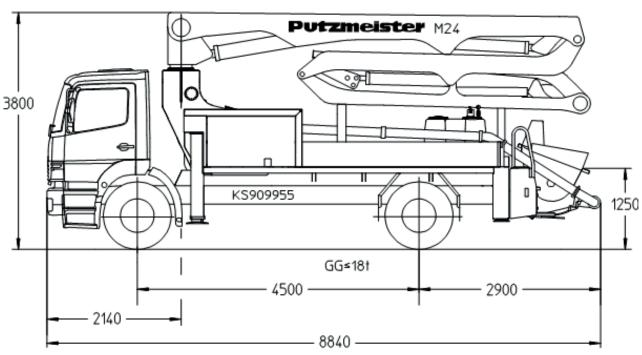
Truck-mounted concrete pump

BSF 24-4.09 H

Output up to 160 m³/h Delivery pressure up to 130 bar*



.11 H .11 H LS .16 H



Note: Standard version.for .09 H and .11 H (LS). Dimensions and weights depend on truck, pump model and equipment. Dimensions in mm, MB-Axor 1828 as example.

Technical data

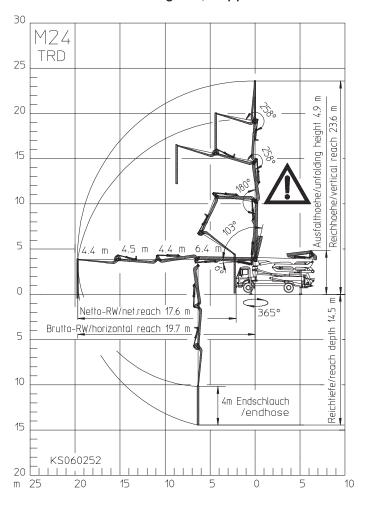
Boom M 24-4						
Sections			4			
Reach height		m	23.6			
Horizontal reach	gross	m	19.7			
	net	m	17.6			
Reach depth max.		m	14.5			
Unfolding height		m	4.9			
End hose length		m	4			
Folding system			ZR			
Delivery line			DN 125			

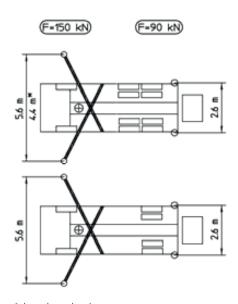
Pump		BSF	.09 H	.11 H	.11 H LS	.16 H
Rod side	Output	m³/h	-	-	-	160
	Delivery pressure	bar	-	-	-	85
	Strokes	1/min.	-	-	-	31
Piston side	Output	m³/h	90	110	110	108
	Delivery pressure	bar	78	78	85	130
	Strokes	1/min.	26	32	27	21
	Delivery cylinder	Ø mm	230	230	250	230
	Stroke	mm	1400	1400	1400	2100

^{*)} Delivery line boom max. 85 bar. All data maximum theoretical.

 $^{^{\}star}$ For .14 H and .16 H a 3-axle truck is required, gross weight > 18 t. For illustration only.

Reach information diagram, Support





* depends on chassis Dimensions can differ depending on configuration.



Range in which you must not work with the end hose.

Serial delivery scope

Delivery cylinder chrome-plated

Cardan shaft maintenance-free

Support plates 4 x
Connection for watertank filling
Connections for hydraulic emergency supply (boom)
Step left/right on hopper or underrun guard
Agitator rotation automatic, dep. on pump direction
Operating position at hopper to drain water pipe
Towing eye
Concrete hopper with agitator
User manual and spare part list (1 x paper, 1 x CD-ROM)
Tool set incl. standard equipment
CAN-Bus System
End hose 4 m DN125 5.5"
Ergonic 2.0
Ergonic Pump System inclusive Ergonic Outout Contro (EOC)
Hydraulic hose for replacement in hose pack
Chassis horn via remote control on hopper
Combined lubrication: central lubrication hopper
Radio remote control with display
Delivery piston "standard"

Hopper grid welded
Hinged elbow with cleaning port
Painting: 3 colored, Putzmeister Standard
ight for illumination pump and water box LED
Alarm signal: boom not in boom cradle
Boom pedestal TRD
Platform non-skid
Agitator safety switch off automatically (RSA), RF controlled
Nash-out port lid with locked slide pin
Cleaning hose 10 m incl. bracket and nozzle
Agitator radio remote / on site controlled
S-valve transfer switchover fast/slow
Side panel right/left foldable
Splash guard fixed
Flushing water pump 160 I/min 25 bar
Spectacle wear plate DURO 22
-ull support system
Nater supply, hopper
Nater tank 880 / 610 I, depends on core pump
Wheel chocks 2 x, with halter

Equipment Standard Line (included in basic machine)				
Deck delivery line in standard quality (1-layer) PM40				
Compressed air connection rear side				
Delivery line (1-layer)				
Rubber collar on concrete hopper				
Holder for hammer and trowel				
Hand rail left and right side (not EEA)				
Lighting of control points LED				
Lighting modul control box LED				
Lighting hopper LED				
Delivery note-box, plastic				
Container for sponge balls				
Soiling indicator hydraulic oil filter				

See quotation for exact serial delivery scope. Comprehensive range of options available on request.